# **Champion**®

The Dishwashing Machine Specialists

Project _			
Item No.			
Quantity			

# **DualRinse**44 DR SERIES

44 DR, 66 DRPW, 70 DRFFPW, 80 DRHDPW

High-Temperature Rack Conveyor Dishwashing Machine with



# **SPECIFIER STATEMENT**

Specified unit will be Champion Model 44 DR Series high temperature dual rinse rack conveyor dishwashing machine. Features top mounted control cabinet; upper and lower one-piece stainless steel spray arm assemblies, removable internal scrap basket with two-piece scrap screen. Swing out insulated front access doors. Anti-jam conveyor drive system.

1 year parts and labor warranty.









# **STANDARD FEATURES**

- NEW Factory authorized startup
- ENERGY STAR® Qualified
- Exclusive DualRinse Technology
- Dual-pawl cradle drive system
- One-piece cast stainless steel upper & lower spray arm assemblies
- Internal removable scrap basket and two-piece scrap screen
- Standard vertical opening accommodates 18" x 26" sheet pans
- Wide leakproof swing out insulated hinged doors on wash tank
- Anti-jam conveyor drive system
- Energy Sentinel (Idle pump shut-off)
- Convenient top-mounted controls
- Automatic tank fill
- Door safety switch
- Never leak, ball valve drain closure
- Enclosure panels (front and sides)
- Stainless steel heavy-gauge construction, including base and feet
- Electric tank heat
- Wash pump 2 Hp motor
- Stainless steel pump and impeller
- Single-point electrical connection
- Self-diagnostic controls
- Vent fan control switch
- Stainless steel rear manifolds

## **PREWASH MODELS ONLY**

- External prewash scrap basket
- Prewash pump 1 Hp motor
- 22" Prewash
- 26" Prewash
- 36" Prewash

The DualRinse feature offers the **Lowest Water/Utility/Chemical Consumption**while circulating a generous 300+ gallons of

water for **Consistently Good Results** 

Champion Industries, Inc. 2674 N. Service Road, Jordan Station, Ontario, Canada LOR 1S0 Tel: 905/562-4195 Fax: 905/562-4618



Champion Industries, Inc. 3765 Champion Blvd., Winston-Salem, NC 27105 Tel: 336/661-1556 Fax: 336/661-1979

www.championindustries.com



# 44 DR, 66 DRPW, 70 DRFFPW, 80 DRHDPW

High-Temperature Rack Conveyor Dishwashing Machine with

**Dual Stage Rinse** 

# Champion®

The Dishwashing Machine Specialists

(A)

I - 1000

MODEL 44 DR Shipping weight crated:

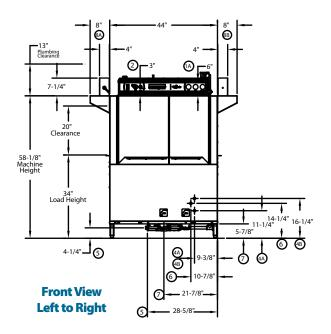
600 lbs.

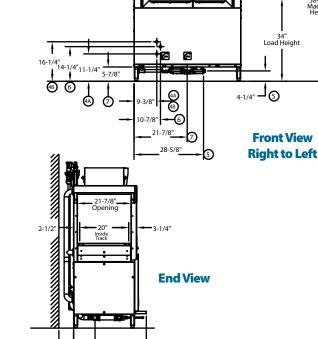
Dimensions shown in inches [mm]

7-1/4

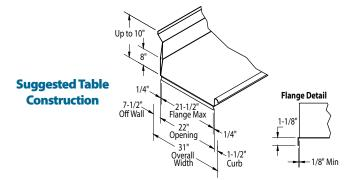
- 13" Plumbing Clearance

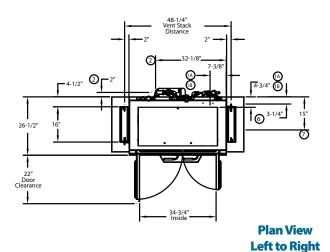
**(B)** 

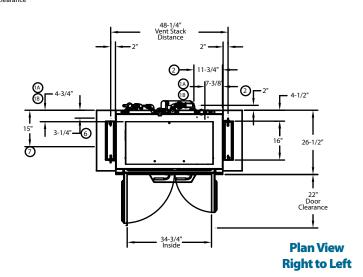




٩







## **44 DR, 66 DRPW, 70 DRFFPW, 80 DRHDPW**

High-Temperature Rack Conveyor Dishwashing Machine with

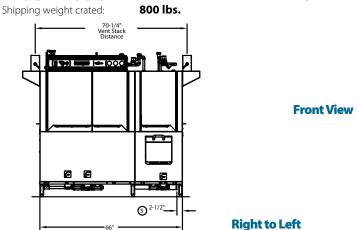
**Dual Stage Rinse** 

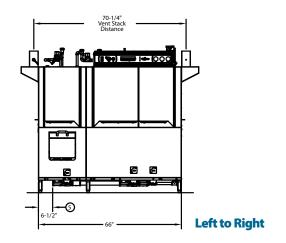


The Dishwashing Machine Specialists

Dimensions shown in inches [mm]

# **MODEL 66 DRPW WITH 22" PREWASH**

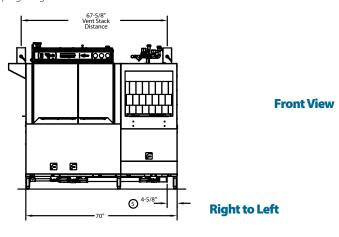


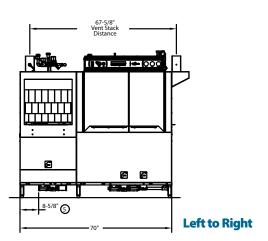


# **MODEL 70 DRFFPW WITH 26" FRONT FEED PREWASH**

Shipping weight crated:

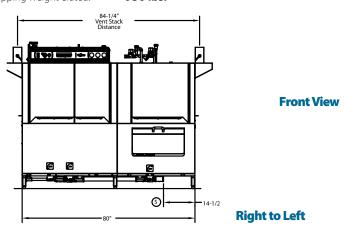


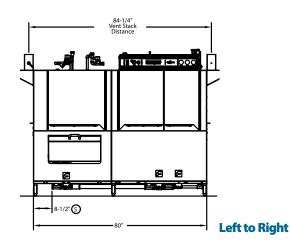




## **MODEL 80 DRHDPW WITH 36" HEAVY DUTY PREWASH**

Shipping weight crated: **950 lbs.** 





### **44 DR, 66 DRPW, 70 DRFFPW, 80 DRHDPW**

High-Temperature



The Dishwashing Machine Specialists

Dimensions shown in inches

	ngii reinperatare
R	lack Conveyor Dishwashing Machine with
	Dual Stage Rinse
_	

Į	Jtilities
1	Electrical Connection  A Machine electrical connection  B Booster electrical connection
2	Hot Water Main connection 3/4" NPT
3	Cold Water Contact Factory
4	Hot Water Tank  A Heat inlet connection 1" NPT  B Heat return connection 1" NPT
5	<b>Drain</b> Connection 1 1/2" NPT
6	Steam Inlet connection 1 1/4" NPT
7	Condensate Connection 1" NPT return to boiler
8	Vents A Stack connection - Load end 200 CFM @ 1/4" static pressure B Stack connection - Unload end 400 CFM @ 1/4" static pressure

Warning: Plumbing and electrical connections should be made by qualified personnel who will observe all the applicable plumbing, sanitary, safety codes and the National Electrical Code.

**Note:** Water Hammer Arrestor (meeting ASSE-1010 standard or equivalent) to be supplied (by others) in common water supply line at service connection.

Plumbing Notes: Because of the variation in house-supplied steam and water pressures, steam and water pressure regulating valves (PRVs) may be needed. (Water PRV is standard on machines with booster.) The PRVs can either be purchased from Champion or obtained locally.

Venting Notes: Fabricated duct size: 3-7/8" x 15-7/8" (Outside dimensions)

Contact factory for single phase information.

#### 44 DR Only **TABLE A - Machine Connection**

Machine only			
Elec. Specs.	Rated Amps	Minimum Supply Ckt. Conductor Ampacity	Minimum Overcurrent Protective Device
208/60/3	70	90	90
240/60/3	62	80	80
480/60/3	31	40	40
575/60/3	24	35	35

#### 44 DR Only TABLE B - Machine & Booster Connection

40°F/22°C Rise – 12kW Machine and Electric built-in booster

Elec. Specs.	Rated Amps	Minimum Supply Ckt. Conductor Ampacity	Minimum Overcurrent Protective Device
208/60/3	104	150	150
240/60/3	91	125	125
480/60/3	46	60	60
575/60/3	37	50	50

## 70°F/39°C Rise - 22 kW Machine and Electric built-in booster

Elec. Specs.	Rated Amps	Minimum Supply Ckt. Conductor Ampacity	Minimum Overcurrent Protective Device
208/60/3	131	175	175
240/60/3	115	150	150
480/60/3	58	80	80
575/60/3	47	60	60

Machine and steam built-in booster				
Elec. Specs.	Rated Amps	Minimum Supply Ckt. Conductor Ampacity	Minimum Overcurrent Protective Device	
208/60/3	25	35	35	
240/60/3	22	30	30	
480/60/3	12	15	15	
575/60/3	9	15	15	

### 66 DRPW, 70 DRFFPW, 80 DRHDPW **TABLE A - Machine Connection**

Machine only				
Elec. Specs.	Rated Amps	Minimum Supply Ckt. Conductor Ampacity	Minimum Overcurrent Protective Device	
208/60/3	74	100	100	
240/60/3	65	90	90	
480/60/3	33	45	45	
575/60/3	25	35	35	

#### 66 DRPW, 70 DRFFPW, 80 DRHDPW TABLE B - Machine & Booster Connection

40°F/22°C Rise - 12kW Machine and Electric built-in booster

Elec. Specs.	Rated Amps	Minimum Supply Ckt. Conductor Ampacity	Minimum Overcurrent Protective Device
208/60/3	108	150	150
240/60/3	94	125	125
480/60/3	47	60	60
575/60/3	37	50	50

#### 70°F/39°C Rise - 22 kW Machine and Electric built-in booster

Elec. Specs.	Rated Amps	Minimum Supply Ckt. Conductor Ampacity	Minimum Overcurrent Protective Device
208/60/3	136	175	175
240/60/3	118	150	150
480/60/3	60	80	80
575/60/3	47	60	60

Machine and steam built-in booster				
Elec. Specs.	Rated Amps	Minimum Supply Ckt. Conductor Ampacity	Minimum Overcurrent Protective Device	
208/60/3	29	40	40	
240/60/3	26	35	35	
480/60/3	15	20	20	
575/60/3	10	15	15	

#### 12 kW Booster Only

Elec. Specs.	Rated Amps	Minimum Supply Ckt. Conductor Ampacity	Minimum Overcurrent Protective Device
208/60/3	33	45	45
240/60/3	29	40	40
480/60/3	14	20	20
575/60/3	12	15	15

#### 22 kW Booster Only

Elec. Specs.	Rated Amps	Minimum Supply Ckt. Conductor Ampacity	Minimum Overcurrent Protective Device
208/60/3	61	80	80
240/60/3	53	70	70
480/60/3	26	35	35
575/60/3	22	30	30



#### **44 DR, 66 DRPW, 70 DRFFPW, 80 DRHDPW**

High-Temperature Rack Conveyor Dishwashing Machine with **Dual Stage Rinse** 

# **SPECIFICATIONS**

#### Capacity Racks per hr. (NSF rated) 208 Wash tank (US gal.) 21 Conveyor speed (ft/min.) 5.8 **Motor Horsepower** Drive 1/6 Wash 2 **Dual Rinse** 1/10 **Water Consumption** US Gal. per hr. (max. use) 112 US Gal. per rack .54 Heating Tank Heat, electric (kW) 15 DualRinse Tank Heat, electric (kW) Tank heat, steam (lbs/hr. required at 15 PSI flow pressure) 75 Electric booster (built-in) (kW supplied for 40°F rise) 12 Electric booster (built-in) (kW supplied for 70°F rise) 22 Steam booster (lbs./hr. required for 40°F rise) 60 Steam booster 110 (lbs./hr. required for 70°F rise) Booster heaters completely interplumbed, Controls are interwired Venting Load end (minimum CFM) 200 Unload end (minimum CFM) 400 Standard 20" x 20" rack complement



**NEW** Exclusive Digital Gauges



**NEW** Durable Stainless Steel Start/Stop Switches



One-Piece Cast Stainless Steel Spray Assembly



Stainless Steel Built-in Nested Booster



Two-Piece Scrap Screen



Built-in Scrap Basket for ease of cleaning

# LESS IS MORE WITH CHAMPION'S DUAL RINSE MODEL 44 DR SERIES

2

1

Check our NSF listings and you'll see the Dual Rinse offers the lowest water consumption in its class with less than .54 US gallons per rack. This ENERGY STAR® qualified product brings energy savings. Our 40°F rise booster only requires 12 kW and 70°F rise is only 22 kW.

What the numbers don't show you is the advantage that our Dual Rinse technology provides by making sure all wares are fully rinsed with more than 300 gallons per hour while actual fresh water consumption is only 112 gallons per hour.

Peg

Flat

## **44 DR, 66 DRPW, 70 DRFFPW, 80 DRHDPW**

High-Temperature Rack Conveyor Dishwashing Machine with

**Dual Stage Rinse** 



The Dishwashing Machine Specialists

OPTIONS & ACCESSORIES	
☐ Tank heat: choice of steam coil, steam injector, hot water co	
☐ 2 Hp prewash motor	
☐ 48" Blower-dryer - steam or electric	
☐ Booster Heaters (completely interplumbed, controls are interwired)	
☐ Steam: 40°F or 70°F rise	
☐ Electric: 12 kW (40°F rise) (built-in only)	
☐ Electric: 22 kW (70°F rise) (built-in only)	
☐ Heat Recovery	
Cantilever sideloader (with or without hood) for 90° load operation	
☐ 24" Sideload	
☐ 30" Sideload (accepts sheet pans)	
☐ Extended pawl bar (extended drive unit) for use with load tabling	
☐ Racks: peg or flat racks (specify type)	
☐ Steam pressure regulating valve (unmounted)	
☐ Table limit switch, unmounted (recommended on all rack conveyor installations)	
☐ Vent cowl, stainless steel with 7" stack and locking damper	
☐ Extended vent hood, stainless steel with 7" stack and locking damper	
☐ Water pressure regulating valve (unmounted) (standard with booster)	
☐ Two-point electrical connection	
☐ Water hammer kit	
☐ Drain tempering kit	
☐ Vertical clearance through machine: 24" (instead of standard 20") for larger ware	
☐ Model CCT 180 (180° Corner Conveyor Table)	
☐ Model CCT 90 (90° Corner Conveyor Table)	
☐ Model RCT 64 or RCT 84 Roller Conveyor Table (See factory for custom length)	
☐ Splash shields	
☐ NEW Champion ION scale prevention system	



NEW CCT 90 90° Corner Conveyor Table (shown) NEW CCT 180 180° Corner Conveyor Table also available



Cantilever Sideloader (No hood)

